

### Public opinion in Ukraine during the war: employment and psychological state

Conducted by Info Sapiens

Inna Volosevych inna.volosevych@sapiens.com.ua

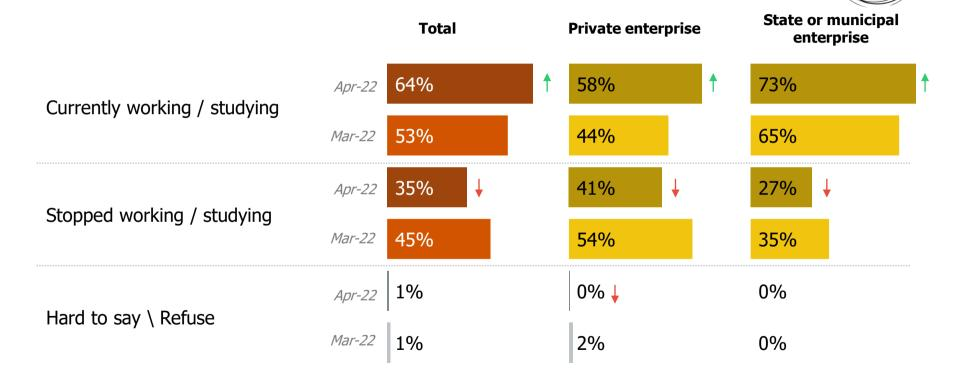


RESEARCH METHOD:	Computer-assisted telephone interviews (CATI), based on a random sample of mobile phone numbers		
GEOGRAPHY OF RESEARCH:	Ukraine excluding AR Crimea and NGCA of Donetska and Luhanska oblasts. The survey does not cover Ukrainians who have moved abroad and residents of occupied settlements where there is no connection.		
TARGET AUDIENCE:	adult population of Ukraine		
SAMPLE SIZE:	1000 respondents. Margin of sample error does not exceed 3,1%.		
PERIOD OF THE RESEARCH:	1 <sup>st</sup> wave: February 7-23 2022*		
	2 <sup>nd</sup> wave: March 24-28 2022		
	3 <sup>d</sup> wave: April 10-14 2022		

The data for February are not quite comparable, firstly, because they were conducted by different methods, and secondly, because the telephone survey does not take into account the opinion of Ukrainians who have gone abroad. At the same time, we believe that these data can be compared at the level of trends

#### FOR THE LAST 4 WEEKS YOU ...

(% those who worked or studied at the beginning of the war, N = 620)

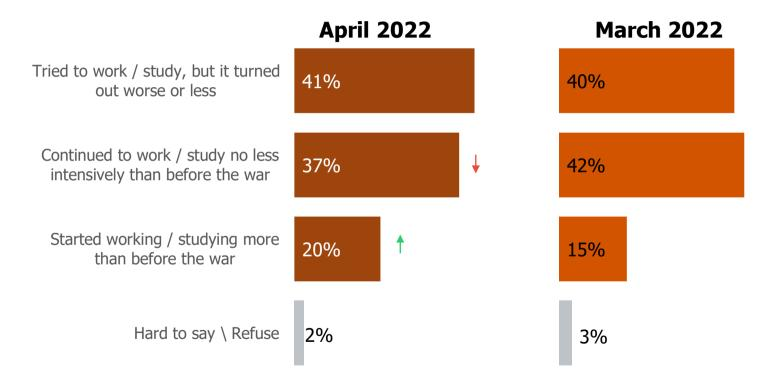


*April 2022. Total:* N=620, *Private enterprise:* n=373, *State or municipal enterprise:* n=153 March 2022. Total: N=657, *Private enterprise:* n=409, *State or municipal enterprise:* n=144 nfoSanie

#### FOR THE LAST 4 WEEKS YOU ...

(% those who have not stopped working or studying in the last 4 weeks, N = 403)

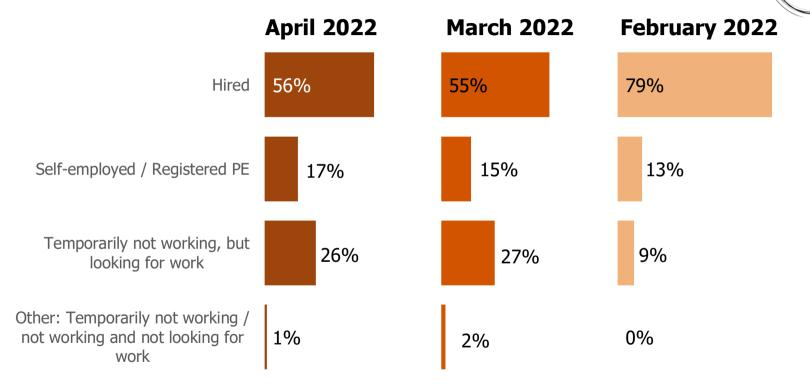




April 2022: N=403 March 2022: N=349

#### PLEASE NAME YOUR MAIN OCCUPATION

(% labor force - those who work or are looking for work, N = 608)



April 2022: N=608 March 2022: N=599 February 2022: N=612 InfoSapiens

#### WILL YOU GET YOUR EARNINGS FULLY FOR APRIL?

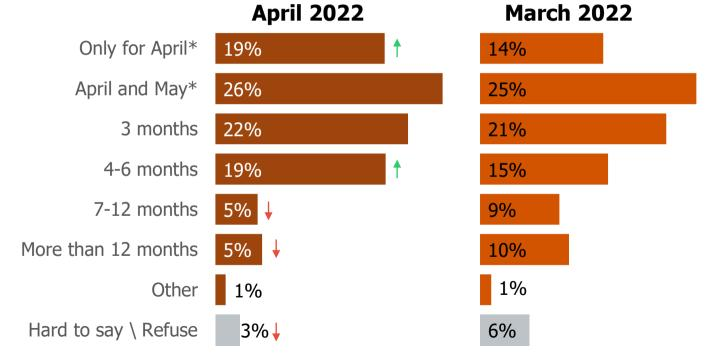
(% those who worked at the beginning of the war, N = 578)

		Total	Private enterprise	State or municipal enterprise
Yes	Кві-22	34%	28%	47%
100		37%	31%	56%
	Кві-22	25%	31%	12%
No, because you lost your job	Бер-22	26%	31%	14%
	Кві-22	22%	20%	25%
No, earnings will be lower than expected before the war	Бер-22	17%	16%	16%
No, only the days you worked will be paid and you weren't	Кві-22	12%	17%	3%
able to work or will not work part of the time	Бер-22	12%	15%	6%
0+ha	Кві-22	0%	0%	0%
Other	Бер-22	1%	1%	2%
Other: did not lose the job, but money wasn't paid	Кві-22	2%	2%	2%
Hard to say \ Refuse		_	1%↓	11% ↑
	Бер-22	6%	5%	6%

*April 2022. Total:* N=578, Private enterprise: n=373, State or municipal enterprise: n=153 March 2022. Total: N=611, Private enterprise: n=409, State or municipal enterprise: n=144

# IF YOU STOP RECEIVING SALARIES, HOW LONG WILL YOUR HOUSEHOLD HAVE ENOUGH MONEY FOR FOOD AND OTHER NECESSARY EXPENSES?

(% those who worked at the beginning of the war, N = 578)



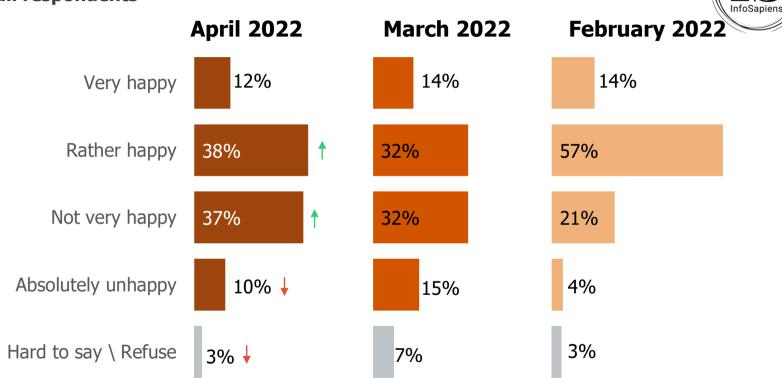
April 2022: N=578 March 2022: N=611

\* In March 2022, accordingly, "Only for March" and "March and April"



7

## IN GENERAL, YOU CAN SAY THAT YOU ... Among all respondents



April 2022: N=1000 March 2022: N=1000 February 2022: N=1000