

Public opinion in Ukraine: population losses from the war

Conducted by Info Sapiens

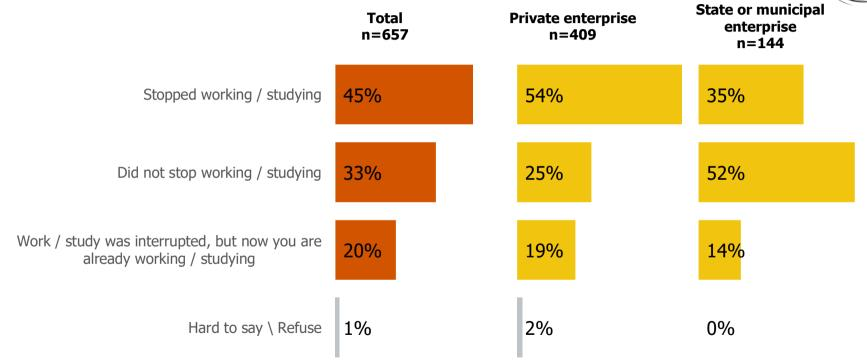
Inna Volosevych inna.volosevych@sapiens.com.ua



RESEARCH METHOD:	Computer-assisted telephone interviews (CATI), based on a random sample of mobile phone numbers
GEOGRAPHY OF RESEARCH:	Ukraine excluding AR Crimea and NGCA of Donetska and Luhanska oblasts. The survey does not cover Ukrainians who have moved abroad and residents of occupied settlements where there is no connection.
TARGET AUDIENCE:	adult population of Ukraine
SAMPLE SIZE:	1000 respondents. Margin of sample error does not exceed 3,1%.
PERIOD OF THE RESEARCH:	March 24-28 2022

FOR THE LAST 4 WEEKS YOU ...

(% those who worked or studied at the beginning of the war, N = 657)

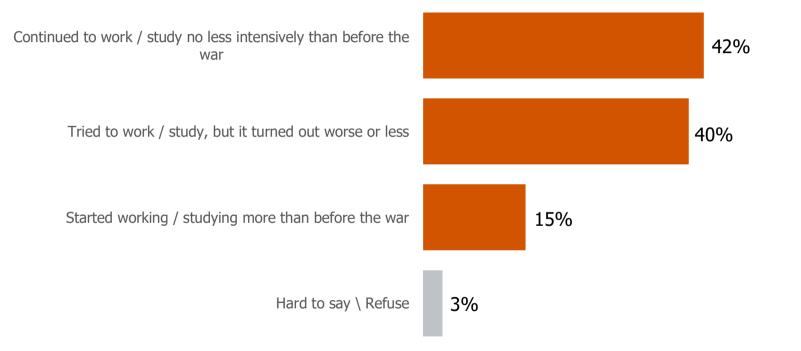




FOR THE LAST 4 WEEKS YOU ...

(% those who have not stopped working or studying in the last 4 weeks, N = 349)

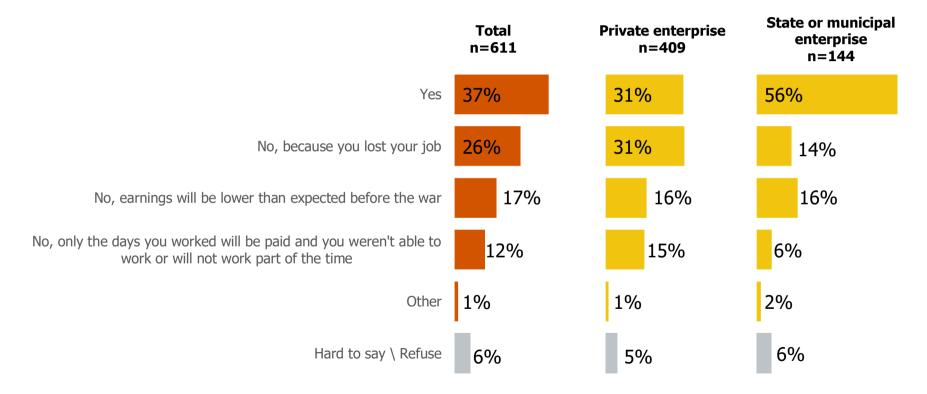


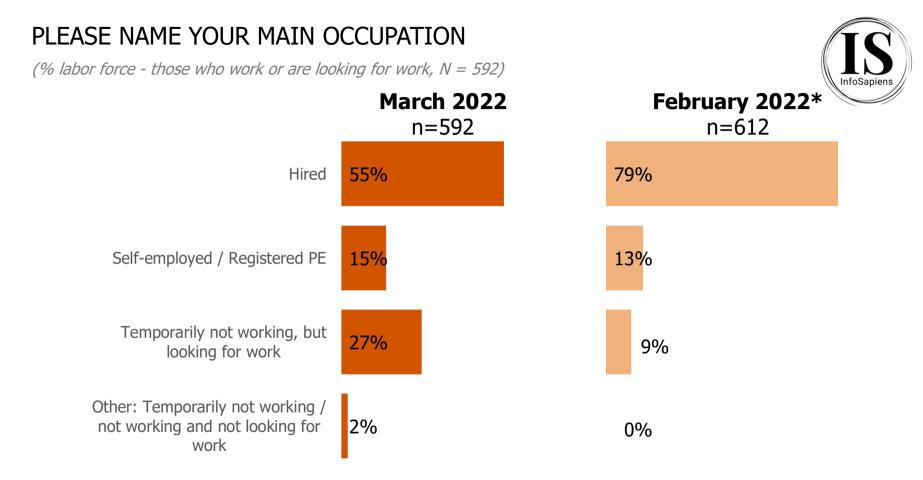


WILL YOU GET YOUR EARNINGS FULLY FOR MARCH?

(% those who worked at the beginning of the war, N = 611)





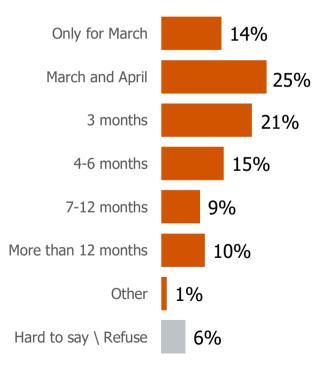


*February 2022: nationally representative poll Omnibus Info Sapiens 1000 respondents by personal interview at the respondent's home. The polls are not entirely comparable, firstly, because they were conducted by different methods, and secondly, because the telephone survey does not take into account the opinion of Ukrainians who have gone abroad. At the same time, we believe that these data can be compared at the level of trends.

IF YOU STOP RECEIVING SALARIES, HOW LONG WILL YOUR HOUSEHOLD HAVE ENOUGH MONEY FOR FOOD AND OTHER NECESSARY EXPENSES?

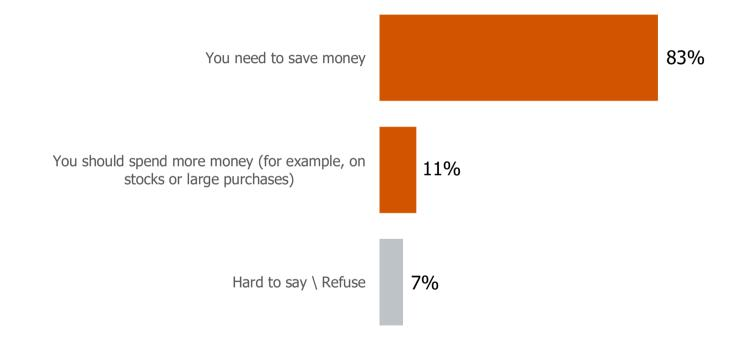


(% those who worked at the beginning of the war, N = 611)



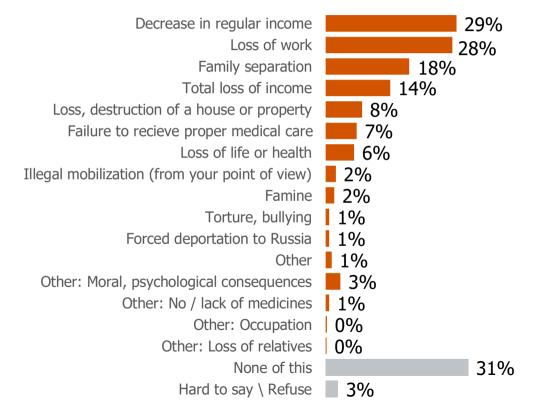
WHAT LINE OF BEHAVIOR DO YOU FOLLOW? Among all respondents





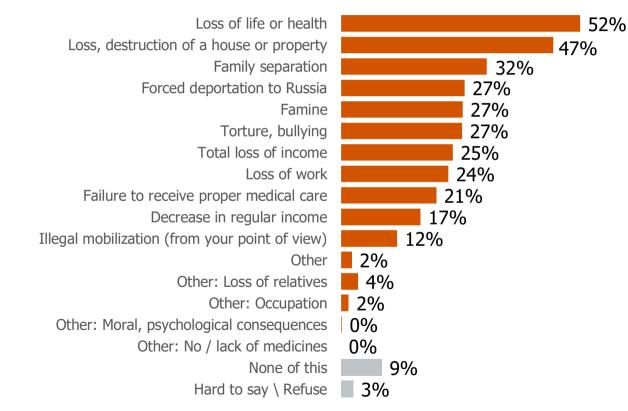


WHAT NEGATIVE CONSEQUENCES OF THE WAR DID YOU FEEL IN YOUR FAMILY? Among all respondents



WHAT NEGATIVE CONSEQUENCES OF WAR ARE YOU AFRAID OF FROM THE SAME LIST? Among all respondents





IN GENERAL, YOU CAN SAY THAT YOU ... Among all respondents InfoSapier March 2022 February 2022* Very happy 14% 14% Rather happy 32% 57% Not very happy 32% 21% Absolutely unhappy 15% 4% 3% Hard to say $\ Refuse$ 7%

*February 2022: nationally representative poll Omnibus Info Sapiens 1000 respondents by personal interview at the respondent's home. The polls are not entirely comparable, firstly, because they were conducted by different methods, and secondly, because the telephone survey does not take into account the opinion of Ukrainians who have gone abroad. At the same time, we believe that these data can be compared at the level of trends